DAY-O-LITE

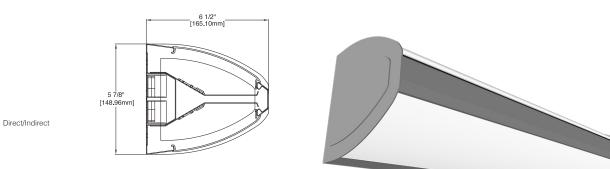
Medical Series | MEDL-PL-DI (Patient Light)

Date

Project

Notes

Type Qty



Features

Direct/Indirect patient headwall bed light.

Wall mount luminaire, smooth lenses for easy wipe-down.

High efficiency driver for custom lumen packages. 0-10V dimming to 1% standard.

High efficacy LEDs in 80 or 90 CRI; two or three channel tunable white; tunable color.

Ordering Guide

MODEL MEDL-PL-DI	OPTICS SI	CCT ¹	LUMENS ³	SIZE	MOUNTING WM	FINISH	OPTIONS

1 CCT @ 80+CRI, 3SDCM. For 90CRI add prefix "9"; ex: 935 = 3500K, 90CRI.

²BIOS SkyBlue Biological Static & Dynamic page 2.

³Photometrics page 3.

⁴All Sensor & Control options page 2. Sensors remote mount only.

⁵EPC6 is standard unless otherwise specified. EPC not for DMX drivers.

BAA letter of compliance available at www.dayolite.com.



LED, BIOS, Sensor & Control Ordering Codes

LED

Static White

30 = 3000K 80 CRI 35 = 3500K 80 CRI 40 = 4000K 80 CRI 50 = 5000K 80 CRI

927 = 2700K 90 CRI 930 = 3000K 90 CRI 935 = 3500K 90 CRI 940 = 4000K 90 CRI

Tunable White¹ (2700K-6500K)

2DIM10 = 0-10V 80 CRI 2DMX = DMX 80 CRI 2CAS = Casambi Wireless 80 CRI 2ESN = Philips EasySense 80 CRI 2LUT = Lutron (LD2) 80 CRI

92DIM10 = 0-10V 90 CRI 92DMX = DMX 90 CRI 92CAS = Casambi Wireless 90 CRI 92ESN = Philips EasySense 90 CRI 92LUT = Lutron (LD2) 90 CRI

Dim-to-Warm²

DTW = 6500K-2700K 80 CRI 9DTW = 6500K-2700K 90 CRI

RGB/W³

RGB = RGB only RGB27 = RGB w/2700K RGB30 = RGB w/3000K RGB35 = RGB W/3500K RGB40 = RGB w/4000K RGB50 = RGB w/5000K RGBWW = RGB w/2700K-6500K

Single Color

RED = Red BLU = Blue GRN = Green AMB = Amber

BIOS SkyBlue



BIOS SkyBlue biological technology brings the benefits of blue skies inside. BIOS SkyBlue is the only spectrally optimized circadian solution to target the region that drives wellness benefits including: increased alertness, enhanced productivity, better mood, and better sleep. More information may be found at www.bioslighting.com or by contacting Day-O-Lite directly. All options for 0-10V control.

BIOS Biological Static

For daytime applications. BIOS Static Biological LED features key BIOS SkyBlue (490nm) for maximum daytime circadian impact.

B30 = 3000K B35 = 3500K B40 = 4000K

BIOS Biological Dynamic White

Designed to transition from daytime to evening in a dim-to-warm protocol. The daytime CCT includes full BIOS SkyBlue (490nm) for maximum daytime circadian impact, while the evening spectrum removes BIOS SkyBlue for minimal circadian stimulus after hours.

B30D = 3000K-2700K B35D = 3500K-3000K B40D = 4000K-3500K

BIOS Biological Tunable White

Designed to transition from daytime to evening in a tunable white protocol. The daytime CCT includes full BIOS SkyBlue (490nm) for maximum daytime circadian impact, while the evening spectrum removes BIOS SkyBlue for minimal circadian stimulus after hours.

B30T = 3000K-2700K B35T = 3500K-2700K B40T = 4000K-2700K

Sensors & Controls

Sensors

- AVO = Avi-On Occ/Day AVM = Avi-On Occ (Microwave) BNV = BubblyNet Occ/Day ENC = Encelium Occ/Day ENL = EnLighted Occ/Day/Temp LEG = Legrand Occ/Day ANW = Lutron Athena Occ/Day VIVE = Lutron Vive Occ/Day
- NLT = Acuity nLight Occ/Day
- NXC = Current NX Occ/Day
- ESN = Philips EasySense Occ/Day
- WVL = Cooper WaveLinx Occ/Day

Wireless Control

CAS = Casambi

Sensors and control options to be commissioned wirelessly in the field by qualified controls personnel with applicable apps (by others).

Other Options

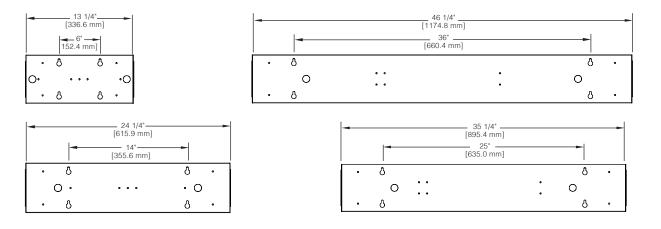
Other sensor and wireless control options are available. Contact factory for details.

¹Tunable white may be controlled by a number of dimming protocols as shown.

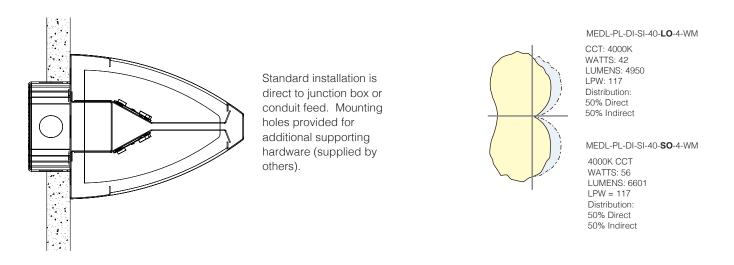
²Dim-to-Warm mimics incandescent dimming by warming the CCT from 6500K to 2700K as light levels are dimmed.

³All RGB, RGBW and RGBWW options for DMX control (by others). 80 CRI standard.

Linear Sections and Mounting Locations



Installation Preparation



Photometry

Specifications

CONSTRUCTION: 20 gauge CRS housing and internal components.

OPTICS: Standard shielding is LED optimized Satin Ice (SI) acrylic. Diffuser is lift and shift style for easy maintenance.

LED: LED modules in 30/35/40 & 50K CCT, 80 CRI (90CRI available). Lumen maintenance L₇₀= 50,000 hours. 3 SDCM color consistency.

DRIVER: Driver is Class 2 AOC 0-10V to 1%, 120/277V input, PF > 90%, THD < 20 @ 120V. Additional dimming protocols available. All drivers prewired from factory for connection to control system (by others). Field replaceable.

MOUNTING: Standard installation is wall mount.

FINISH: Housing and components finished in baked white enamel.

CERTIFICATION: cETLus listed conforming to UL STD. 1598 and certified to CSA STD C22.2 NO. 250.0. Suitable for dry & damp locations. Union Made in the United States of America, I.B.E.W, BAA compliant, Declare Red List Approved.

LEGAL: Day-O-Lite, a division of SCW Corporation. All rights reserved. The Day-O-Lite logo is a registered trademark of SCW Corporation. Day-O-Lite reserves the right to change specifications without notice for product improvement.